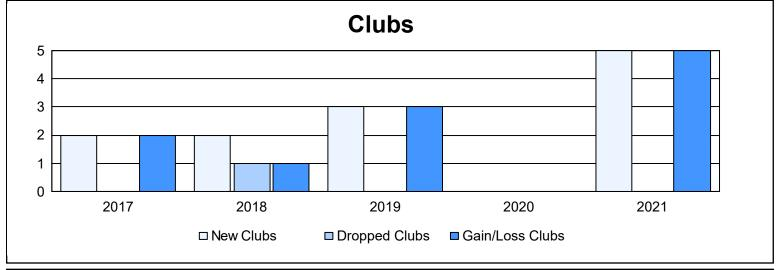
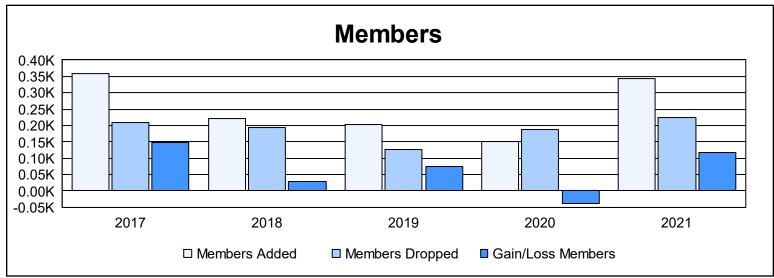
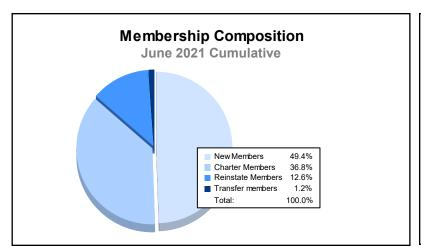
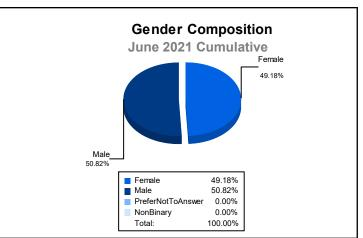
District R 2 As of June 2021 Cumulative

Year	New Clubs	Dropped Clubs	Gain/ Loss Clubs	New Members	Charter Members	Reinstate Members	Transfer Members	Total Member Added	Total Members Dropped	Gain/ Loss Members
2016-2017	2	0	2	228	91	38	1	358	210	148
2017-2018	2	1	1	161	55	5	1	222	194	28
2018-2019	3	0	3	104	84	10	4	202	128	74
2019-2020	0	0	0	72	29	50	0	151	189	-38
2020-2021	5	0	5	169	126	43	4	342	224	118
Average	2	0	2	147	77	29	2	255	189	66









MBR0065 Page 2 of 2 2/5/2022 4:56:37AM